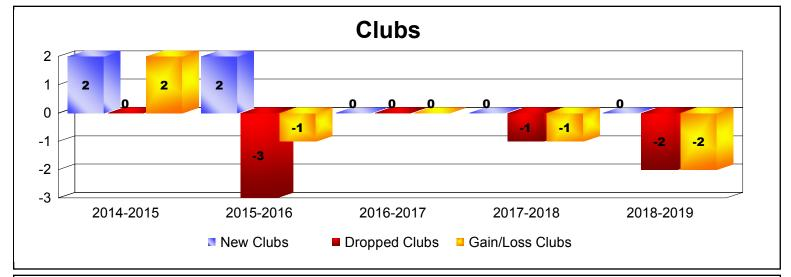
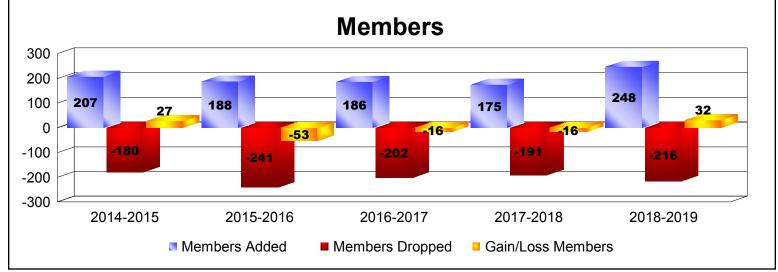
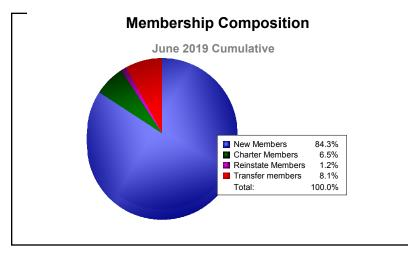
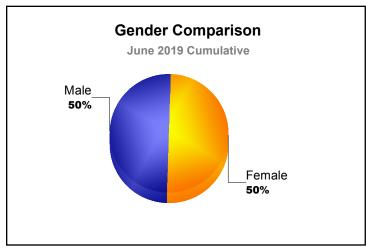
District 20 R2 As of June 2019 Cumulative

Year	New Clubs	Dropped Clubs	Gain/ Loss Clubs	New Members	Charter Members	Reinstate Members	Transfer Members	Total Member Added	Total Members Dropped	Gain/ Loss Members
2014-2015	2	0	2	153	53	1	0	207	-180	27
2015-2016	2	-3	-1	103	75	6	4	188	-241	-53
2016-2017	0	0	0	180	4	2	0	186	-202	-16
2017-2018	0	-1	-1	163	4	5	3	175	-191	-16
2018-2019	0	-2	-2	209	16	3	20	248	-216	32
Average	1	-1	0	162	30	3	5	201	-206	-5









MBR0065 Page 1 of 1 10/3/2019 3:11:22PM